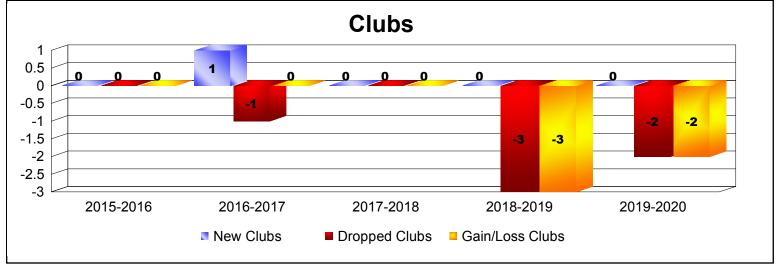
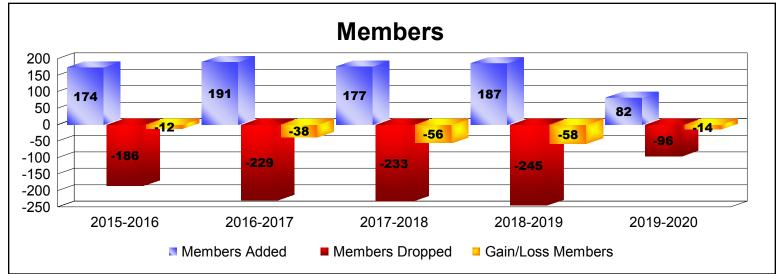
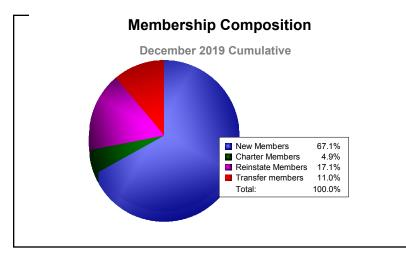
District 16 L

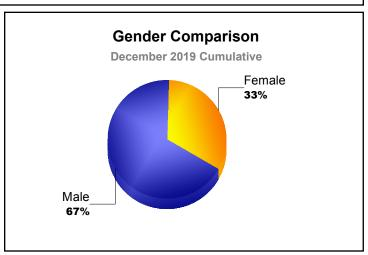
As of December 2019 Cumulative

Year	New Clubs	Dropped Clubs	Gain/ Loss Clubs	New Members	Charter Members	Reinstate Members	Transfer Members	Total Member Added	Total Members Dropped	Gain/ Loss Members
2015-2016	0	0	0	151	1	11	11	174	-186	-12
2016-2017	1	-1	0	153	21	8	9	191	-229	-38
2017-2018	0	0	0	159	1	16	1	177	-233	-56
2018-2019	0	-3	-3	142	6	19	20	187	-245	-58
2019-2020	0	-2	-2	55	4	14	9	82	-96	-14
Average	0	-1	-1	132	7	14	10	162	-198	-36









MBR0065 Page 1 of 1 1/6/2020 4:34:24AM